Savings Deposit Insurance Fund

Human Resources Management

17 / 02 / 2011

PERSONNEL DISTRIBUTION BASED ON TITLES BETWEEN 2004-2010

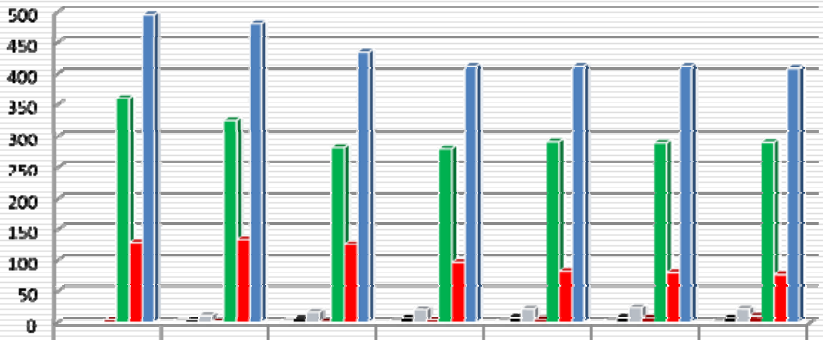

	2004	2005	2006	2007	2008	2009	2010
Vice President		3	3	2	2	2	1
Head of Department		5	7	8	9	9	8
Deputy Head of Department / Group Coordinator / Director		12	17	21	22	24	22
Advisor	5	2	1	5	6	8	11
Professional Employees (Specialist/Assistant Specialist/ Auditor/Assistant Auditor/Lawyer)	361	325	281	279	290	288	289
Administrative and support personnel	129	134	126	96	82	80	77
Total sum	495	481	435	411	411	411	408

SDIF Personnel Educational Status

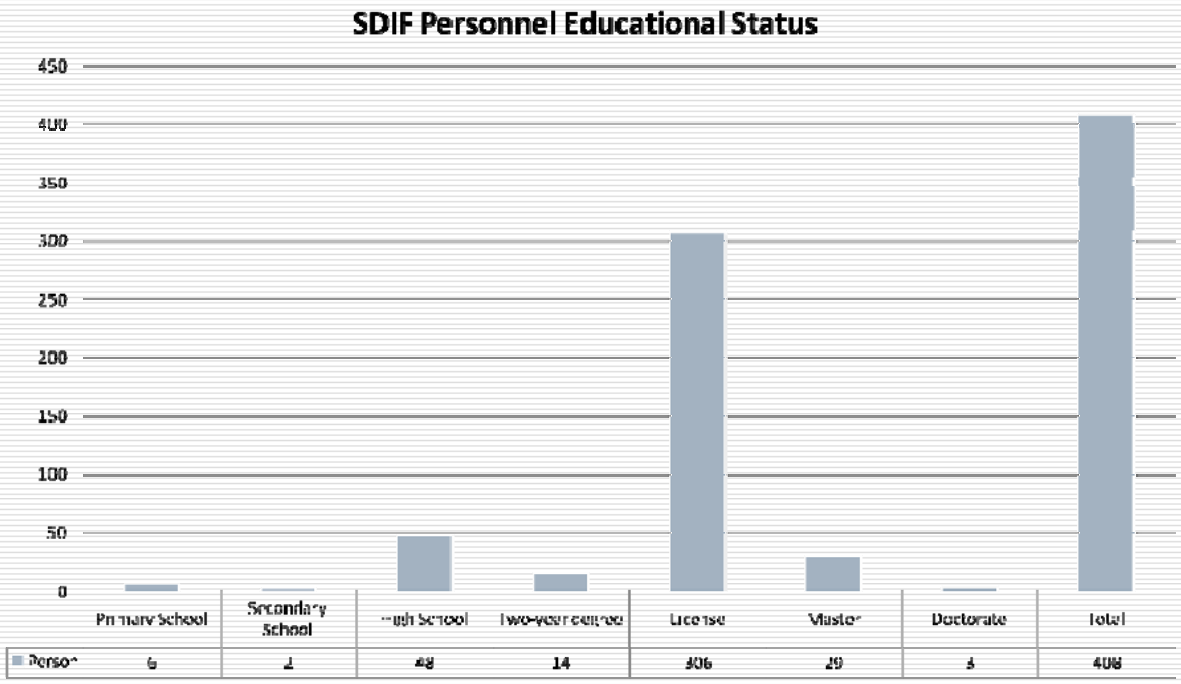

Gender

Gender	Personnel Amount
Female	194
Male	214
Total	408

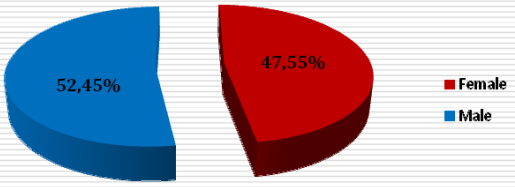

Age

Age	Personnel Amount
Under 25	7
25 - 40	279
41 - 50	101
51 and over 51	21
Total	**408**

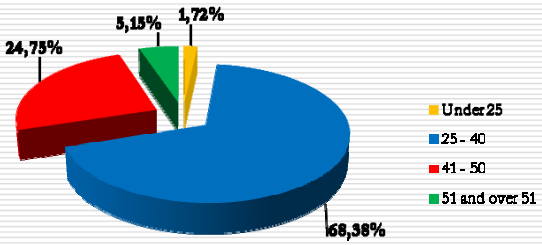

The End

Thank You...